

THAT'S SO HS

HSE Center for Institutional Research Newsletter

№2 (31), 2017

The latest issue of That's So HSE is dedicated to the entrepreneurial activities and entrepreneurial potential of HSE students, alumni, faculty and researchers. First, we offer our readers an overview of preferred career paths along with actual employment options pursued by HSE students and alumni. After that, we invite you to take a closer look at the details: find out how many students and 2016 alumni are in fact engaged in entrepreneurial activities, how many of them plan to become entrepreneurs themselves in future, and what steps they have taken in order to achieve this goal.

In conclusion, we suggest that our readers get acquainted with the ways of using external sources of financing for research projects implemented by HSE academic staff. This way, we can see how many staff members take part in applied research projects and competitions for grants of Russian and international organizations, talk in detail about the participants in applied research projects and grants, and comment on the main reasons for staff refusing to join such projects and initiatives.

Contents

Occupations of HSE Students and Alumni

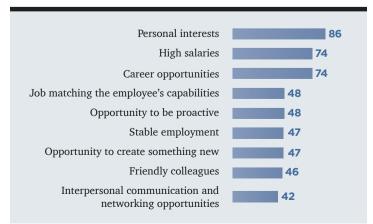
Students and Alumni: Active and Perspective Entrepreneurs

Faculty and Researchers Engaged in Applied Research Projects and Grants

OCCUPATIONS OF HSE STUDENTS AND ALUMNI

ALUMNI IN TOTAL, WORK FULL-TIME **STUDENTS OR PART-TIME TYPES OF** Desired occupation Current Primary Secondary **OCCUPATIONS** $occupation ^{1\, 2}$ occupation² upon graduation occupation2 At educational institutions or research centres In business - as an employee In business - as an entrepreneur In state government bodies In public and political organizations Freelance **O** 5

STUDENTS: WHEN CHOOSING A JOB, CONSIDER THE FOLLOWING AS IMPORTANT FACTORS:³



ALUMNI: WORK EXPERIENCE³

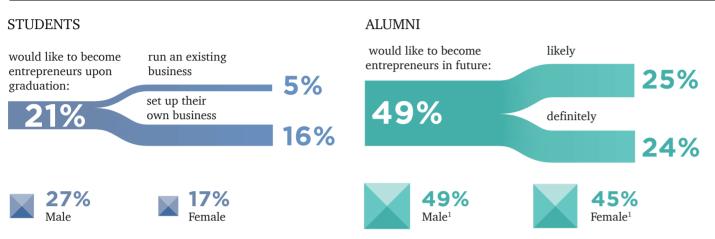


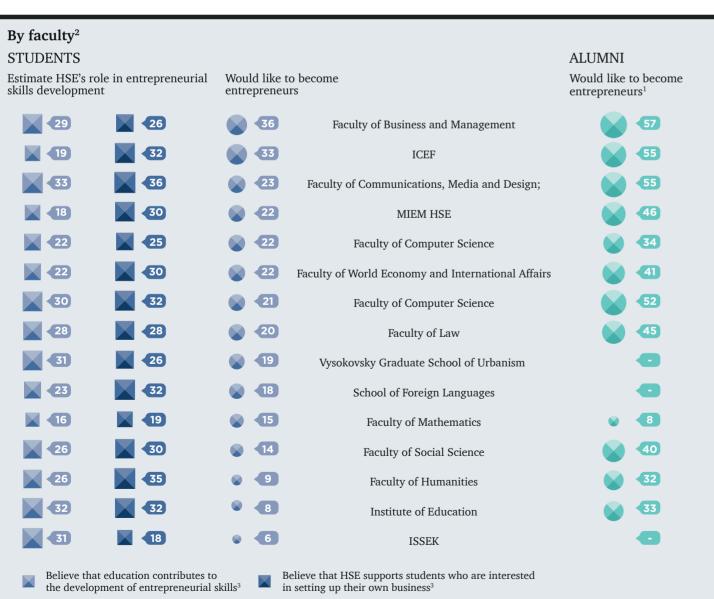
1. Total number is not equal to 100%, as respondents could choose several answers. 2. Percentage of respondents already employed 3. Percentage of respondents who partially or fully agree with the statement. Source: Student Life Survey 2016, N=5168. HSE Alumni Survey 2016, N=1052.

ENTREPRENEURIAL ACTIVITY OF HSE STUDENTS AND ALUMNI

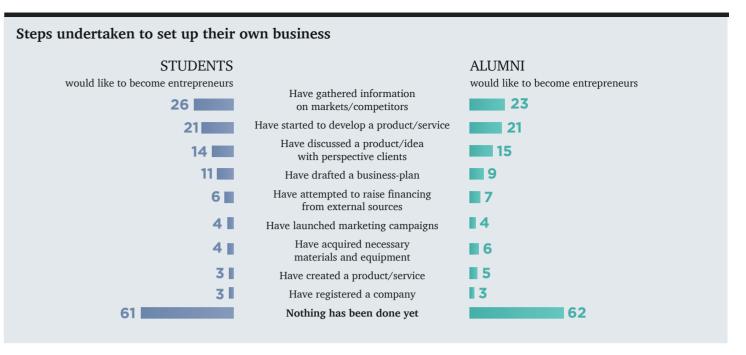


PERSPECTIVE ENTREPRENEURS









ACTIVE ENTREPRENEURS

of current students already run their own business

of 2016 alumni run their own business

Industries of companies run by students and alumni 4



1%



26% Advertising, Marketing

and Design



23% IT and



Consulting





9% Construction

and Production



8% Hospitality and Catering

Business



6% Health Care



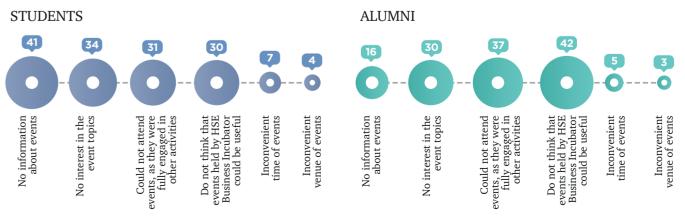
2% Architecture and Design



AWARENESS OF HSE BUSINESS INCUBATOR

STUDENTS Know	Take part in events	ALUMNI Knew during the period of their study at HSE	Took part in events
81%	6 %	78%	■9 %

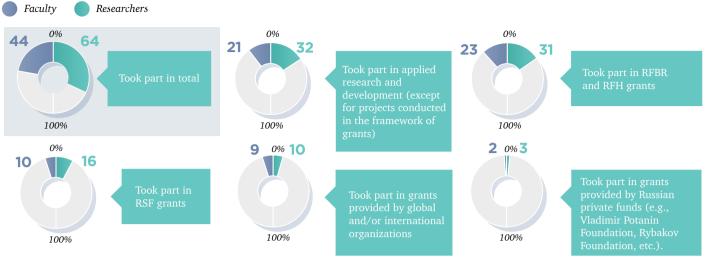
Reasons for not taking part in events held by HSE Business Incubator



4. The result is not equal to 100% in total, as students and alumni had the option of indicating several areas. Source: Student Life Survey 2016, N=5168. HSE Alumni Survey 2016, N=1052.

TAKING PART IN APPLIED RESEARCH PROJECTS AND GRANTS

In 2015-2016, took part in applied research and development projects, in RSF, RFBR and RFH grants, as well as grants provided by foreign and international organizations



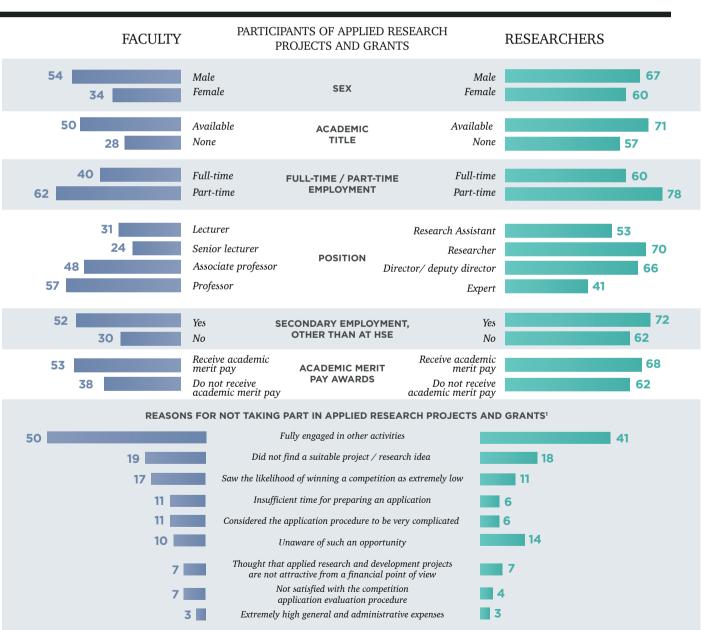




FIGURE OF THE MONTH

8 staff members (on average) were employed in companies established by current HSE students and 2016 alumni 1. % of those who are not engaged in entrepreneurial activities. Source: Faculty and Researcher Survey, 2016, N=906

HSE Centre for Institutional Research

Editors: Daria Drozhzhina and Maria Pravdina; Design: Daria Zorkina

E-mail: infographics@hse.ru Tel.: 775-9590 (1802) Website: www.hse.ru For detailed information on the terms of use, please contact: cim@hse.ru